RSL SERIES RESIDENTIAL LIGHTING



RSL4-ADJ-MCT5-WP

LED ULTRA SLIM RECESSED LIGHTS

Multi Color Temperature (Selectable)

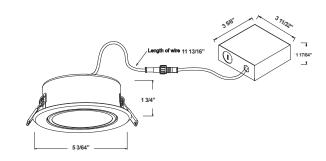


LED DOWNLIGHTS (SMOOTH TRIM) - 4" ROUND Ideal for New As Well As Old Residential And Commercial Constructions.

Customer Name:

Project Name:

Note: Type:



5 3/64"(W) x 1 3/4"(H)

Features

- 4" Smooth Recessed Trim
- Multi CCT (Selectable Switch On The Back of the Driver) •
- Isolated Driver For Improved Thermal Management
- 5-Year Warranty
 - Spun Aluminum with White Powder Coat Finish

Technical Specification

Electrical:

Voltage: 120V ACOutput Voltage: 36VDCPower Factor: >0.90

Wattage: 9WEfficacy: 70 LPW

Total Harmonic Distortion: ≤15 %

Mechanical:

- 1/4"Thick
- Up to 9 AWG18 Wires
- Die-Cast Aluminum With White Powder Coat Finish
- Pot Light Housing is Not Required Even For Insulated Ceiling
- Junction box 1" Thick Included With Fixture
- Typel Crated: Approved For Direct Contact With Insulation
- Maximum Ambient Temperature: -4°F to 104°F
- Suitable For Wet Location

Lighting:

- Dimming: Dimmable Down to 10% Using a Standard TRIAC LED Dimmer
- Lens: 0.125" White Translucent Acrylic
- Can Rotate after Installation to Align
- LED: Seoul DOB (Driver On Board) Technology
- Optics: White Translucent Acrylic
- Total Lumens: 630LM
- Color Temperatures: 2700K/ 3000K/ 3500K/ 4000K/ 5000K
- Multi CCT (Selectable Switch On The Back of the Driver)
- Color Rendering Index: CRI ≥ 80
- Beam Angle: 100°-110°
 Rated life: 50,000 hrs

Applications:

 LED recessed trims have been designed to be a flexible lighting solution for new constructio applications, Ideal for closets, storage areas, attics, corridors, or general lighting solutions for residential and commercial applications

Other Models:

15W | 1125LM | RSL6-ADJ-MCT5-WP







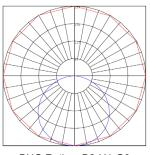




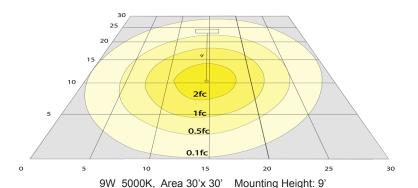




Photometrics: RSL4-ADJ-MCT5-WP



BUG Rating: B2-U1-G0



Other Views:



Side View



Front View



Junction box 1-1/4" thick included with fixtures Back View

Performance Table: RSL4-ADJ-MCT5-WP

MODEL NO.	Wattage	Voltage	Lumens	Color Temp.	BUG Rating	LPW
RSL4-ADJ-MCT5-WP	9W	120V	630LM	2700K	B2-U1-G0	70
				3000K		
				3500K		
				4000K		
				5000K		

Sample Ordering

Model

Color Temp.

RSL4 - ADJ - MCTP5 - WP

Accessories:

Blank = No Option For Accessories

RSL-EXT-10FT-MCT = 10 FT. EXTENSION CABLE FOR USE WITH ALL SLIM LIGHT RSL4-RI-13 = 4" ROUND ROUGH-IN PLATE, 13" LONG

RSL4-RI-13 = 4" ROUND ROUGH-IN PLATE, 13" LONG

RSL-346-RIBH = 3", 4", 6" (ADJUSTABLE)ROUND GALVANIZED PLATE WITH BAR HANGERS

RSL4-GR = GOOF RING FOR 4IN LIGHTS WITH BUTTERFLY WINGS

Factory-Installed Option:

Blank = No Option For Accessories

OPT-EM-DL1EXT = EXTERNAL BATTERY BACKUP

ACCESSORIES:



RSL4-RI-13 4" Round Rough-in Plate, 13" Long

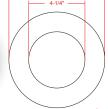


RSL-EXT-10FT-MCT 10 Ft. Extension Cable For use with all Slim Light



RSĽ-346-RIBH 3", 4", 6" (Adjustable) Round Galvanized plate with Bar Hangers





RSL4-RI 4" Round Rough-in Plate, 26" Long

RSL4-GR Goof Ring For 4in Lights With Butterfly Wings

FACTORY-INSTALLED OPTION:



OPT-EM-DL1EXT EXTERNAL BATTERY BACKUP







Compatible Dimmer List:

MODEL NO.	BRAND		
6631-1LT	LEVITON		
MACL-153MLH-AL	LUTRON		
TGCL-153PH-LA	LUTRON		
DVW-603PGH-WH	LUTRON		
CT-600PR-WH	LUTRON		
LGCL-153PHL-IV	LUTRON		
TGCL-153PH-LA	LUTRON		
LSLV603PWV	LUTRON		
6674-POW	LEVITON		
DVCL-153P	LUTRON		
MSCL-OP153P	LUTRON		
CTCL-153P	LUTRON		
MACL-153M	LUTRON		
HCL453PTCCCV6	PASS & SEYMOUR		
LSLV603PWV	PASS & SEYMOUR		



